To: Mr. Mahoney From: Kelli Virgil

Re: Superintendent Report

Date: June 2017

School Improvement Plan FY 17:

SIP Goal 1 - ELA-Literacy & Math:

 Student Growth: 50% of all students will achieve or surpass their positive individual student-growth target based on local assessment data.

SIP Goal 2: Social/Emotional

OES students will have an increased positive view of school and themselves.

SIP Goal 3: Student-Created

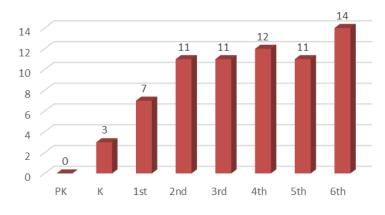
OES Students will feel more invested and engaged in the school community.

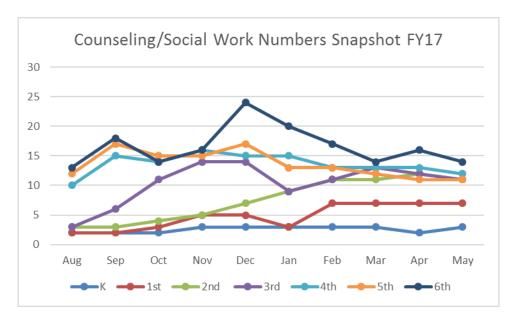
SIP Goal 4: Climate & Culture

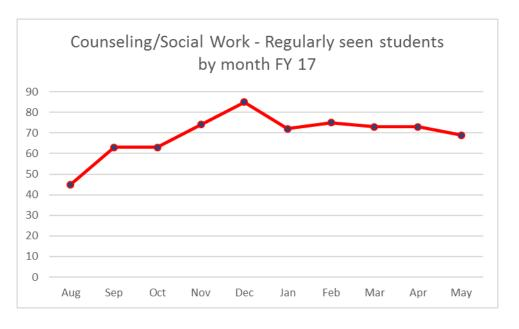
60% of staff will agree that morale at OES is positive

SEL services:

Number of students receiving SEL services on a "regular" basis







Writing Committee:

- A book study will continue in the Fall of 2017 utilizing Writing Strategies. The purpose of the study will assist
 in teaching writing strategies to help establish grade-level norms.
- A first draft of writing samples with a narrative topic has been created for teachers to use as a resource for expected average norms at each grade-level.

I READ:

EOY comparative data in July

Summer Reading Program:

- Books will be sent out beginning the week of June 5th to 15 students from 1st 5th grades.
- A new Facebook page has been added to the program for participating students.

PΕ

 Jump Rope for Heart numbers – OES was the third highest school out of twenty schools in the territory for raising money with \$16,049. We were also the highest in Ogle County.

English Language Learners

 There are currently 17 students at OES who receive ELL services. Each student is tested with the standardized state testing for that age-level. Scores range from 1 (beginner) to 6 (native-like proficiency).
 Five of the students scored within the beginner level. The rest of the students scored higher.

Points of Interest:

- On May 10th, representatives from ReMax were at OES and provided a presentation on hot air ballooning.
 Fourth through sixth grade students learned about some of the history behind hot air balloons and also about the related scientific principles. Students were able to take a walk inside a semi-inflated balloon to see its volume.
- On May 11th, OES once again partnered with Oregon McDonald's for McTeacher Night. The school received a portion of sales from the evening, bringing in roughly \$900 that will support our quarterly celebrations.
- The 2nd annual volunteer appreciation breakfast was held at OES on May 16th. Invites were sent to anyone
 who had volunteered at the school during the course of the year. A variety of breakfast foods were provided
 by the staff for the volunteers.

• The final OES staff get-together, or "Spring Fling," was held during the evening of May 16th. This was one in a series of events designed to bring staff together on a personal level outside of school.

Grade level updates:

- PreK Field trip to Summerfield Zoo in Belvidere. "Graduation" ceremony at OHS on May 18th.
- Kindergarten Musical concert on the evening of May 5th. Field trip to White Pines on May 16th. All area PreK's (Nash, Head Start & Mt. Morris) visited the kindergarten classrooms.
- 1st Field trip to Blackberry Farm.
- 2nd no update
- 3rd Field trip to Oregon library and historical walk in town.
- 4th- Fourth grade students traveled to Chicago on May 9th to explore the Field Museum. The day allowed many students to experience the museum for the first time. Fourth graders were also able to experience the Rockford Symphony Orchestra on May 12th. Mrs. Davis orchestrated this trip as a part of her music class.
- 5th-5th grade visited Midway Village on May 5th to see the Civil War Days held there annually.
- 6th The spring band/choir concert was held on May 4th. A behavior incentive trip to White Pines Skating Rink took place on May 9th.

Current Enrollment as of May 22, 2017: (We ended May 2016 with a total of 790.)

F4S	30			
Pre-K	23			
Kindergarten	87			
1st	96			
2nd	100			
3rd	113			
4th	118			
5th	108			
6th	113			
Total	788			

Discipline data:

Note: I have left FY numbers as a comparison to the current year data. (FY16/FY17)

Although this information is not being monitored as a SIP goal, it has been included simply as a point of reference.

	Aug.	Sept.	Oct. N	lov. De	c. Jan	. Feb.	Mar.	Apr.	May	Totals	
Major	16/2	42/21	51/34	72/29	48/28	54/30	47/31	69/50	55/48	49/43	499/316
Minor	17/9	80/48	61/103	85/67	40/46	72/52	119/70	110/67	85/111	49/76	788/649
Total	33/11	122/67	112/137	157/96	88/74	122/82	157/101	179/117	140/159	98/119	1287/965